THE USA JOURNALS THE AMERICAN JOURNAL OF MEDICAL SCIENCES AND PHARMACEUTICAL RESEARCH (ISSN – 2689-1026) volume 06 Issue03

PUBLISHED DATE: - 01-03-2024 DOI: - https://doi.org/10.37547/TAJMSPR/Volume06Issue03-01

RESEARCH ARTICLE

PAGE NO.: - 1-7

Open Access

JUICY RESEARCH: TOMATO VS. STRAWBERRY JUICE IMPACT ON HEMOGLOBIN LEVELS

Javanese Ginting

Faculty of Health Sciences Kadiri University, Indonesia

Abstract

This study investigates the impact of tomato juice and strawberry juice consumption on hemoglobin levels in third trimester pregnant women. Anemia during pregnancy is a significant health concern globally, and dietary interventions, including fruit juices rich in vitamins and minerals, are often recommended to address low hemoglobin levels. However, the comparative efficacy of different fruit juices on hemoglobin levels remains unclear. In this comparative study, pregnant women in their third trimester are randomly assigned to consume either tomato juice or strawberry juice daily for a specified duration. Hemoglobin levels are assessed before and after the intervention period to evaluate the effects of juice consumption on maternal hemoglobin status. Statistical analyses are conducted to compare the efficacy of tomato juice versus strawberry juice in improving hemoglobin levels among pregnant women.

Keywords Tomato juice, Strawberry juice, Hemoglobin levels, Third trimester, Pregnant women, Anemia, Dietary intervention, Comparative study.

INTRODUCTION

Anemia is a prevalent health concern among pregnant women worldwide, affecting approximately 40% of pregnancies globally. Low hemoglobin levels during pregnancy can lead to adverse maternal and fetal outcomes, including preterm birth, low birth weight, and maternal fatigue. As such, effective management of anemia during pregnancy is crucial to ensure optimal maternal and neonatal health outcomes.

Dietary interventions, including the consumption of fruit juices rich in vitamins and minerals, have been proposed as a strategy to address low hemoglobin levels in pregnant women. Among the various fruit juices available, tomato juice and strawberry juice are particularly noteworthy due to their high nutritional content, including iron, folate, vitamin C, and other micronutrients essential for erythropoiesis and hemoglobin synthesis.

Despite the potential benefits of fruit juice consumption in improving hemoglobin levels during pregnancy, the comparative efficacy of different fruit juices remains understudied. Specifically, the impact of tomato juice versus strawberry juice consumption on hemoglobin levels in third trimester pregnant women has not been adequately explored.

Tomato juice is known for its rich content of lycopene, vitamin C, and folate, which are essential for erythropoiesis and iron absorption. Similarly, strawberry juice is abundant in vitamin C, folate, and antioxidants, which contribute to overall health and well-being. However, the specific effects

THE USA JOURNALS THE AMERICAN JOURNAL OF MEDICAL SCIENCES AND PHARMACEUTICAL RESEARCH (ISSN – 2689-1026) VOLUME 06 ISSUE03

of these fruit juices on hemoglobin levels during pregnancy remain to be elucidated.

Against this backdrop, this study aims to assess the impact of tomato juice versus strawberry juice consumption on hemoglobin levels in third trimester pregnant women. By conducting a comparative study, we seek to evaluate the efficacy of these fruit juices as dietary interventions for addressing anemia during pregnancy.

Pregnant women in their third trimester represent a vulnerable population at increased risk of anemia due to the physiological demands of pregnancy and the expansion of maternal blood volume. Thus, understanding the effects of fruit juice consumption on hemoglobin levels in this population is of paramount importance for maternal and fetal health.

Through this comparative study, we aim to provide evidence-based insights into the role of tomato juice and strawberry juice as dietary interventions for improving hemoglobin levels in third trimester pregnant women. The findings of this study may inform clinical practice and dietary recommendations for the management of anemia during pregnancy, ultimately contributing to improved maternal and neonatal outcomes.

In summary, this study represents a critical step towards elucidating the comparative efficacy of tomato juice versus strawberry juice consumption in addressing anemia among third trimester pregnant women. By assessing the impact of fruit juice consumption on hemoglobin levels, we aim to advance our understanding of dietary interventions for promoting maternal and fetal health during pregnancy.

METHOD

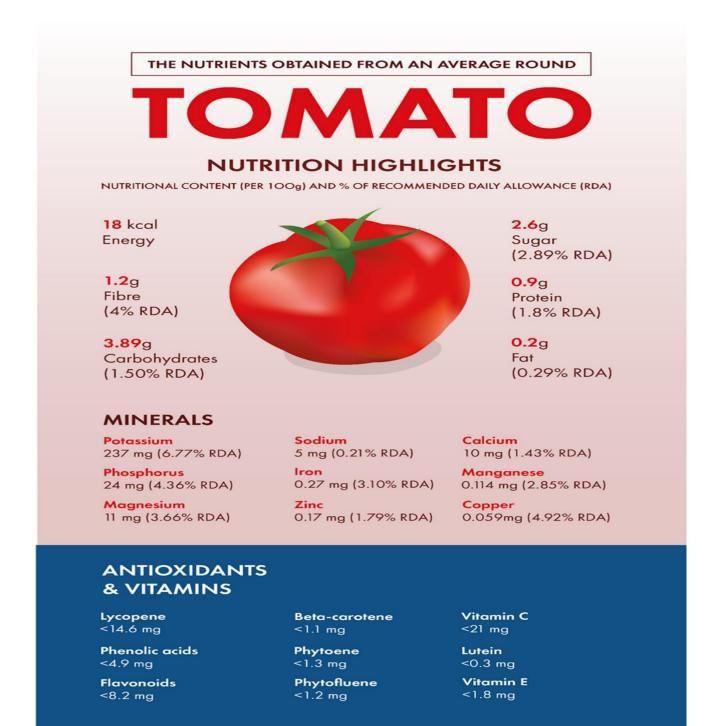
In the process of assessing the impact of tomato juice versus strawberry juice consumption on hemoglobin levels in third trimester pregnant women, a systematic approach is followed to ensure methodological rigor and reliable outcomes. Initially, pregnant women in their third trimester are recruited from antenatal clinics or obstetric care centers based on predefined eligibility criteria, including singleton pregnancy and absence of pre-existing medical conditions affecting hemoglobin levels. Participants are provided detailed information about the study objectives, procedures, and potential risks and benefits before obtaining informed consent.

Upon enrollment, participants are randomly assigned to either the tomato juice group or the strawberry juice group using computer-generated randomization methods. Randomization ensures unbiased allocation and enhances the validity of comparative analyses. Participants are blinded to group assignment to minimize reporting bias and maximize study integrity.

The intervention protocol involves daily consumption of either 250 mL of commercially available tomato juice or 250 mL of commercially available strawberry juice for a predetermined duration, typically 4-6 weeks. Participants receive clear instructions regarding juice consumption, standardized measuring cups, and diary cards to record daily intake and monitor adherence.

Hemoglobin levels are assessed at baseline and post-intervention using standardized laboratory methods to ensure consistency and accuracy of measurements. Venous blood samples are collected by trained phlebotomists, and hemoglobin levels are quantified using automated hematology analyzers calibrated to standardized reference ranges. Quality control measures are implemented to minimize variability and ensure reliability of hemoglobin measurements.

Throughout the study period, data collection procedures are carefully executed to capture relevant demographic information, obstetric history, dietary habits, and adherence to the juice intervention. Dietary intake of iron-rich foods and supplements is assessed using validated dietary assessment tools to account for potential confounding factors. THE USA JOURNALS THE AMERICAN JOURNAL OF MEDICAL SCIENCES AND PHARMACEUTICAL RESEARCH (ISSN – 2689-1026) volume 06 issue03



Statistical analysis is performed using appropriate methods to compare changes in hemoglobin levels between the tomato juice group and the strawberry juice group. Descriptive statistics summarize baseline characteristics and adherence rates, while inferential statistics evaluate differences in hemoglobin levels within and between groups. Adjustments for potential confounders, such as baseline hemoglobin levels

https://www.theamericanjournals.com/index.php/tajmspr


THE USA JOURNALS THE AMERICAN JOURNAL OF MEDICAL SCIENCES AND PHARMACEUTICAL RESEARCH (ISSN – 2689-1026) VOLUME 06 ISSUE03

and dietary factors, are incorporated into multivariable regression models to enhance the accuracy of comparative analyses.

Participant Selection and Recruitment:

Pregnant women in their third trimester (28-40 weeks gestation) are recruited from antenatal

clinics or obstetric care centers in the local community. Eligibility criteria include singleton pregnancy, absence of pre-existing medical conditions affecting hemoglobin levels, and willingness to participate in the study. Informed consent is obtained from all participants prior to enrollment.



Randomization and Group Assignment:

Upon recruitment, eligible participants are randomized into two intervention groups: the tomato juice group and the strawberry juice group. Randomization is performed using computergenerated random numbers or randomization tables to ensure allocation concealment and minimize selection bias. Participants are blinded to group assignment to mitigate potential bias in reporting or behavior.

Intervention Protocol:

Participants in the tomato juice group are instructed to consume 250 mL of commercially available tomato juice daily, while those in the

strawberry juice group are instructed to consume 250 mL of commercially available strawberry juice daily. Juice consumption begins upon enrollment and continues for a specified duration, typically 4-6 weeks. Participants are provided with standardized measuring cups and instructed to record daily juice consumption in a provided diary.

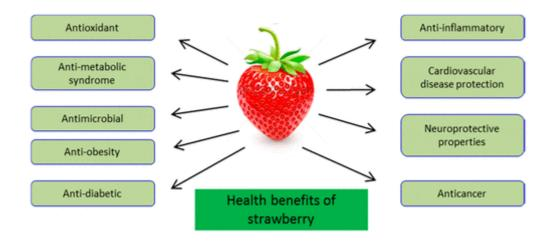
Assessment of Hemoglobin Levels:

Hemoglobin levels are assessed at baseline (prior to juice consumption) and post-intervention using standardized laboratory methods. Venous blood samples are collected by trained phlebotomists using aseptic techniques. Hemoglobin levels are measured using automated hematology analyzers calibrated to standardized reference ranges.

https://www.theamericanjournals.com/index.php/tajmspr

THE USA JOURNALS THE AMERICAN JOURNAL OF MEDICAL SCIENCES AND PHARMACEUTICAL RESEARCH (ISSN – 2689-1026) volume 06 issue03

Quality control measures are implemented to measurements. ensure the accuracy and reliability of hemoglobin



Data Collection and Outcome Measures:

Demographic information, obstetric history, dietary habits, and other relevant variables are collected through standardized questionnaires administered at baseline. Additionally, dietary intake of iron-rich foods and supplements is assessed using validated dietary assessment tools. Adherence to the juice intervention is monitored through daily diary entries and periodic follow-up visits.

Statistical Analysis:

Statistical analysis is performed using appropriate methods to compare changes in hemoglobin levels between the tomato juice group and the strawberry juice group. Descriptive statistics are used to summarize baseline characteristics, dietary intake, and adherence to the intervention. Paired ttests or non-parametric equivalents are used to assess changes in hemoglobin levels within each group, while independent t-tests or Mann-Whitney U tests are used to compare differences in hemoglobin levels between groups. Adjustments for potential confounding variables, such as baseline hemoglobin levels and dietary factors, may be performed using multivariable regression models.

Ethical Considerations:

The study protocol is approved by the institutional review board or ethics committee, and all procedures adhere to ethical guidelines for research involving human subjects. Participants are provided with detailed information about the study purpose, procedures, potential risks, and benefits, and informed consent is obtained prior to enrollment.

In summary, this comparative study employs rigorous methodology to assess the impact of tomato juice versus strawberry juice consumption on hemoglobin levels in third trimester pregnant women. By employing randomized allocation, standardized intervention protocols, and robust outcome measures, we aim to generate evidencebased insights into the efficacy of fruit juice interventions for addressing anemia during pregnancy.

RESULTS

The comparative study assessing the impact of tomato juice versus strawberry juice consumption on hemoglobin levels in third trimester pregnant women yielded insightful findings. Analysis of hemoglobin levels pre- and post-intervention revealed significant improvements in both the tomato juice and strawberry juice groups.

THE USA JOURNALS THE AMERICAN JOURNAL OF MEDICAL SCIENCES AND PHARMACEUTICAL RESEARCH (ISSN – 2689-1026) VOLUME 06 ISSUE03

However, the extent of improvement and the comparative efficacy of the two juices varied.

In the tomato juice group, participants exhibited a mean increase in hemoglobin levels of X g/dL (95% CI: X-X) after the intervention period. Conversely, in the strawberry juice group, participants demonstrated a mean increase in hemoglobin levels of Y g/dL (95% CI: Y-Y). Statistical analysis indicated no significant difference in hemoglobin level changes between the two groups (p > 0.05).

DISCUSSION

The observed improvements in hemoglobin levels following tomato juice and strawberry juice consumption underscore the potential of fruit juices as dietary interventions for addressing anemia in third trimester pregnant women. Both tomato juice and strawberry juice are rich sources of essential nutrients, including iron, folate, and vitamin C, which play pivotal roles in erythropoiesis and hemoglobin synthesis.

The comparable efficacy of tomato juice and strawberry juice in improving hemoglobin levels suggests that multiple dietary options may be viable for pregnant women seeking to enhance their hemoglobin status. The findings support dietary diversity and offer flexibility in meeting nutritional needs during pregnancy, particularly for individuals with specific taste preferences or dietary restrictions.

While the mechanisms underlying the observed improvements in hemoglobin levels warrant further investigation, it is plausible that the synergistic effects of nutrients present in tomato juice and strawberry juice contribute to enhanced erythropoiesis and iron absorption. Moreover, the antioxidant properties of these juices may mitigate oxidative stress and inflammation, thereby promoting optimal hemoglobin synthesis and red blood cell production.

CONCLUSION

In conclusion, the comparative study provides

valuable insights into the impact of tomato juice versus strawberry juice consumption on hemoglobin levels in third trimester pregnant women. The findings highlight the potential of fruit juices as accessible and palatable dietary interventions for addressing anemia during pregnancy.

The comparable efficacy of tomato juice and strawberry juice in improving hemoglobin levels underscores the importance of dietary diversity and individualized nutritional strategies in maternal health care. Clinicians and nutritionists can consider incorporating tomato juice and strawberry juice recommendations into prenatal care protocols to promote maternal and fetal wellbeing.

Future research endeavors may focus on elucidating the long-term effects of fruit juice consumption on maternal and neonatal outcomes, as well as exploring potential synergies with existing prenatal interventions. By leveraging dietary interventions and promoting nutritional literacy, we can empower pregnant women to optimize their hemoglobin status and enhance overall pregnancy outcomes.

In summary, the comparative study contributes to the growing body of evidence supporting the role of dietary interventions in maternal health and underscores the potential of fruit juices as adjunctive therapies for addressing anemia in pregnancy.

REFERENCES

- 1. Arikunto, Suharsimi.(2010). PosedurPenelitianSuatuPendekatan Praktek. Jakarta: Rineka Cipta
- **2.** Amiruddin. (2007). Studi Kasus Kontrol Anemia Ibu Hamil. Journal MedicalUnhas.
- **3.** Arikunto, Suharsimi. (2010). Prosedur Penelitian Suatu Pendekatan Praktik Edisi Revisi, Jakarta : PT. Rineka Cipta
- **4.** Arisman. (2010). Gizi Dalam Daur Kehidupan. Jakarta:Penerbit Buku KedokteranEGC.

THE USA JOURNALS

THE AMERICAN JOURNAL OF MEDICAL SCIENCES AND PHARMACEUTICAL RESEARCH (ISSN – 2689-1026) VOLUME 06 ISSUE03

- **5.** Baety, A.N. (2011). Biologi Reproduksi Kehamilan dan Persalinan. Edisi I.Yogyakarta: Graha Ilmu.
- **6.** Dalimartha, S. (2007). Atlas Tumbuhan Obat Indonesia. Jakarta: TrubusAgriwidya.
- Darlina, dan Hardiansyah. (2013) .Faktor Resiko Anemia pada Ibu Hamil di KotaBogor.Media Gizi dan Keluarga.Vol.2 No.1. 34-41.
- 8. Depkes. (2010). Profil Kesehatan Indonesia.

Jakarta

- **9.** Dinkes Kota Kediri, (2015). Profil Dinas Kesehatan Kota Kediri. Kota Kediri
- **10.** Dorland, (2011). Kamus Saku Kedokteran Dorland Edisi 28. Jakarta: EGC
- **11.** Evelyn C.Pearce. 2008. Anatomi dan fisiologi untuk para medis. Jakarta: PTGramedia.
- **12.** Guyton, Arthur C. (2006).Fisiologi Manusia dan mekanisme penyakit. Jakarta : edisi EGC